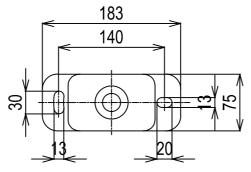
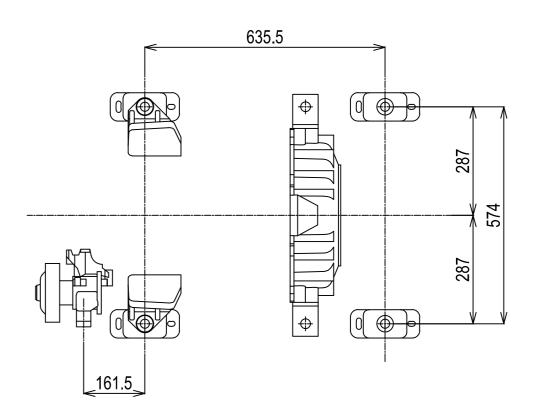
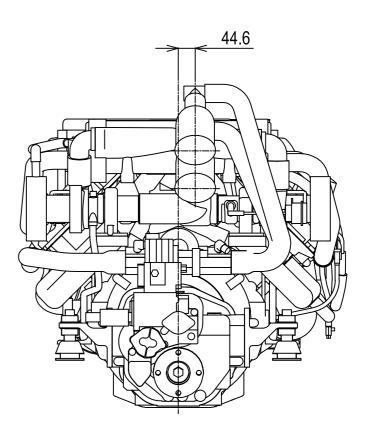


DETAIL OF MOUNTING BLOCK







NOTE:			
 DWG.SHOWS MOUNTING BLOCKS AT ORIGINAL HEIGHT. ENGINE WEIGHT WILL COMPRESS BLOCKS BY 3 MM(APPROX). MOUNTING BLOCKS ARE EQUIPPED FOR STANDARD ACCESSORY. SHOWS THE CENTER OF GRAVITY. FOR ADDITIONAL INSTALLATION INFORMATION AND SPECIFICATIONS PLEASE REFER TO THE YANMAR ENGINE INSTALLATION MANUAL 			
^{Serie:} 8LV	^{Engine:} 8LVxKMH50A	Release:	R2011-02
^{Scale:} 1:10	Date: 01-03-2011	Dimensions:	mm
	YANMAR.		